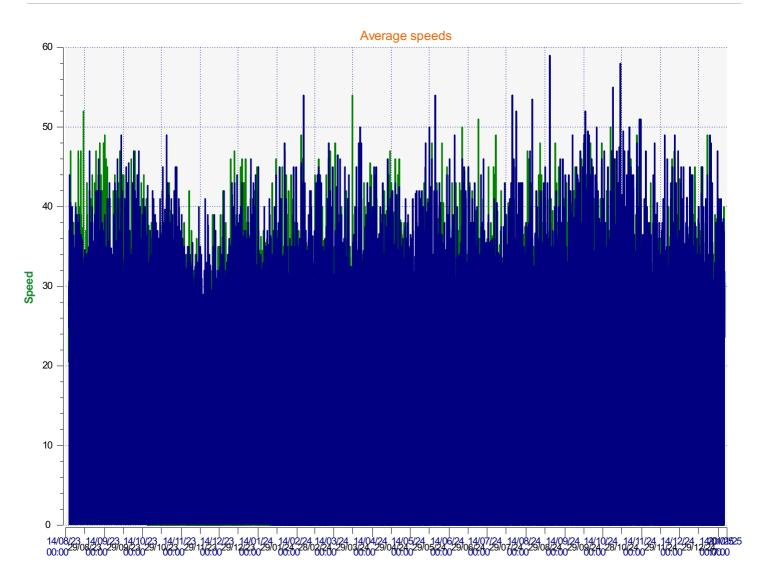


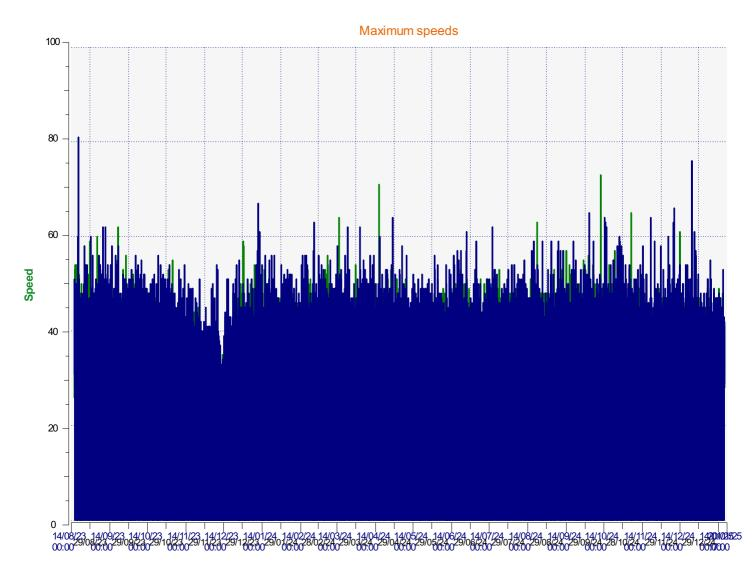
DÉTECTER • INFORMER • SÉCURISER

Start date:	Wednesday, August 16, 2023 11:30 AM	
End date:	Saturday, January 18, 2025 5:00 PM	
Location:	Near Hallgarth Farm - SID facing West	
Comments:	Speed limit 30mph. Vehicle speeds 36+mph could face prosecution. INCOMING: (from Horsington direction) 96% of incoming vehicles are below 35mph. 90.6% are 30mph or below. Average speed is 25.52mph. The SID appears to reduce vehicle speed. OUTGOING: (heading towards Horsington) 91% of outgoing vehicles are below 35mph and 75% are travelling at 30mph or below.	
Reference : 2023	-08-16_2025-01-18_near Hallgarth Farm.pdf	Page 1 on 8



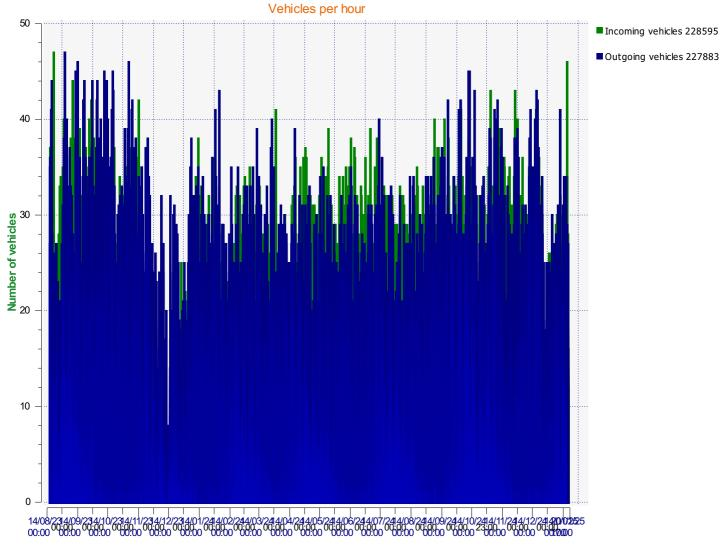
- Incoming direction (25.52 Mph) - Outgoing direction (28.25 Mph)

Start date:	Wednesday, August 16, 2023 11:30 AM	
End date:	Saturday, January 18, 2025 5:00 PM	
Location:	Near Hallgarth Farm - SID facing West	
Comments:	Speed limit 30mph. Vehicle speeds 36+mph could face prosecution. INCOMING: (from Horsington direction) 96% of incoming vehicles are below 35mph. 90.6% are 30mph or below. Average speed is 25.52mph. The SID appears to reduce vehicle speed. OUTGOING: (heading towards Horsington) 91% of outgoing vehicles are below 35mph	
Reference : 2023	and 75% are travelling at 30mph or below. Their average speed is 28.25mph. -08-16_2025-01-18_near Hallgarth Farm.pdf	Page 2 on 8



- Incoming direction (73.00 Mph) - Outgoing direction (81.00 Mph)

Start date:	Wednesday, August 16, 2023 11:30 AM	
End date:	Saturday, January 18, 2025 5:00 PM	
Location:	Near Hallgarth Farm - SID facing West	
Comments:	Speed limit 30mph. Vehicle speeds 36+mph could face prosecution. INCOMING: (from Horsington direction) 96% of incoming vehicles are below 35mph. 90.6% are 30mph or below. Average speed is 25.52mph. The SID appears to reduce vehicle speed. OUTGOING: (heading towards Horsington) 91% of outgoing vehicles are below 35mph and 75% are travelling at 30mph or below.	
Reference : 2023-	Their average speed is 28.25 mph. 08-16_2025-01-18_near Hallgarth Farm.pdf	Page 3 on 8



Time

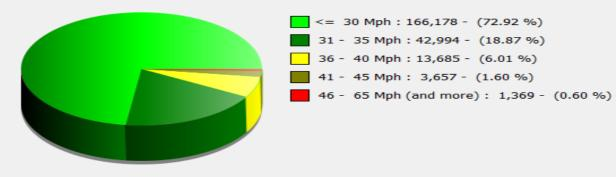
Start date:	Wednesday, August 16, 2023 11:30 AM	
End date:	Saturday, January 18, 2025 5:00 PM	
Location:	Near Hallgarth Farm - SID facing West	
Comments:	Speed limit 30mph. Vehicle speeds 36+mph could face prosecution. INCOMING: (from Horsington direction) 96% of incoming vehicles are below 35mph. 90.6% are 30mph or below. Average speed is 25.52mph. The SID appears to reduce vehicle speed. OUTGOING: (heading towards Horsington) 91% of outgoing vehicles are below 35mph and 75% are travelling at 30mph or below.	
Reference : 2023-0	8-16_2025-01-18_near Hallgarth Farm.pdf	Page 4 on 8

Incoming vehicles

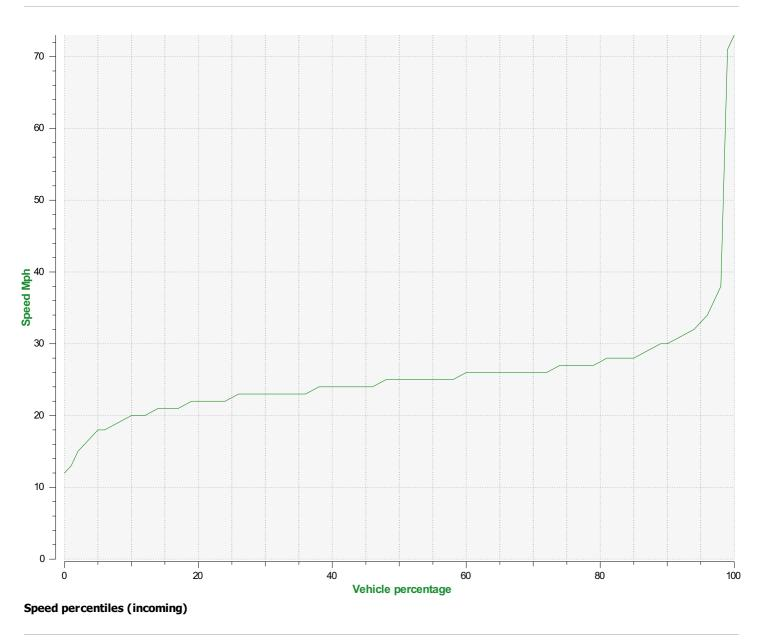


Wednesday, August 16, 2023 11:30 AM	
Saturday, January 18, 2025 5:00 PM	
Near Hallgarth Farm - SID facing West	
Speed limit 30mph. Vehicle speeds 36+mph could face prosecution. INCOMING: (from Horsington direction) 96% of incoming vehicles are below 35mph. 90.6% are 30mph or below. Average speed is 25.52mph. The SID appears to reduce vehicle speed. OUTGOING: (heading towards Horsington) 91% of outgoing vehicles are below 35mph and 75% are travelling at 30mph or below.	
98-16_2025-01-18_near Hallgarth Farm.pdf	Page 5 on 8
	Saturday, January 18, 2025 5:00 PM Near Hallgarth Farm - SID facing West Speed limit 30mph. Vehicle speeds 36+mph could face prosecution. INCOMING: (from Horsington direction) 96% of incoming vehicles are below 35mph. 90.6% are 30mph or below. Average speed is 25.52mph. The SID appears to reduce vehicle speed. OUTGOING: (heading towards Horsington) 91% of outgoing vehicles are below 35mph and 75% are travelling at 30mph or below.

Outgoing vehicles

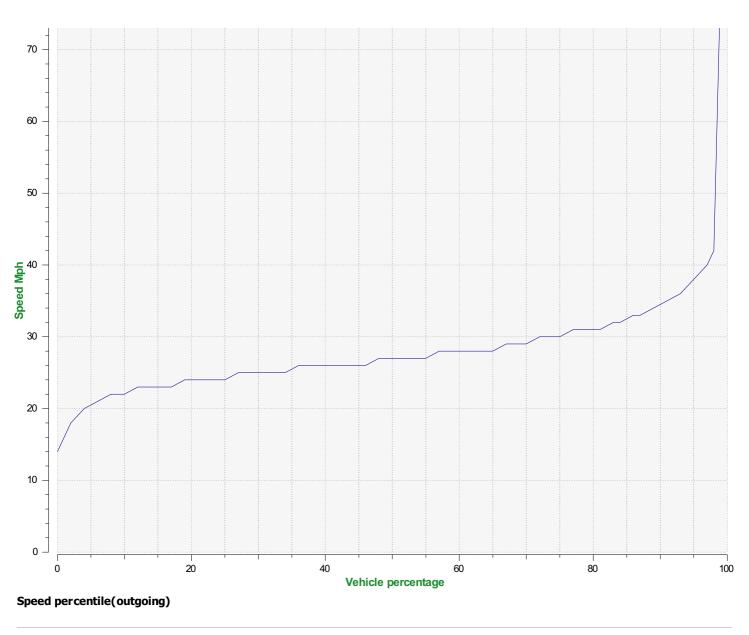


Start date:	Wednesday, August 16, 2023 11:30 AM	
End date:	Saturday, January 18, 2025 5:00 PM	
Location:	Near Hallgarth Farm - SID facing West	
Comments:	Speed limit 30mph. Vehicle speeds 36+mph could face prosecution. INCOMING: (from Horsington direction) 96% of incoming vehicles are below 35mph. 90.6% are 30mph or below. Average speed is 25.52mph. The SID appears to reduce vehicle speed. OUTGOING: (heading towards Horsington) 91% of outgoing vehicles are below 35mph and 75% are travelling at 30mph or below.	
Reference : 2023-0	08-16_2025-01-18_near Hallgarth Farm.pdf	Page 6 on 8



V30: 23.00Mph **V50:** 25.00Mph **V85:** 28.00Mph

Start date:	Wednesday, August 16, 2023 11:30 AM	
End date:	Saturday, January 18, 2025 5:00 PM	
Location:	Near Hallgarth Farm - SID facing West	
Comments:	Speed limit 30mph.	
	Vehicle speeds 36+mph could face	
	prosecution.	
	INCOMING: (from Horsington direction) 96%	
	of incoming vehicles are below 35mph.	
	90.6% are 30mph or below. Average speed	
	is 25.52mph. The SID appears to reduce	
	vehicle speed.	
	OUTGOING: (heading towards Horsington)	
	91% of outgoing vehicles are below 35mph	
	and 75% are travelling at 30mph or below.	
Reference : 2023	-08-16_2025-01-18_near Hallgarth Farm.pdf	Page 7 on 8



V30: 25.00Mph **V50:** 27.00Mph **V85:** 32.00Mph

Start date:	Wednesday, August 16, 2023 11:30 AM	
End date:	Saturday, January 18, 2025 5:00 PM	
Location:	Near Hallgarth Farm - SID facing West	
Comments:	Speed limit 30mph. Vehicle speeds 36+mph could face prosecution. INCOMING: (from Horsington direction) 96% of incoming vehicles are below 35mph. 90.6% are 30mph or below. Average speed is 25.52mph. The SID appears to reduce vehicle speed.	
	OUTGOING: (heading towards Horsington) 91% of outgoing vehicles are below 35mph and 75% are travelling at 30mph or below.	
Reference : 2023	-08-16_2025-01-18_near Hallgarth Farm.pdf	Page 8 on 8